


EVENT 800
BOYS / GIRLS

LANE	ATHLETE	SCHOOL	TIME	PLACE
1A	<u>Victor Acosta</u>	<u>P</u>	<u>1:59.4</u>	<u>1</u>
1B	<u>Gooff Anderson</u>	<u>H</u>	<u>2:01.2</u>	<u>3</u>
2A	<u>Eric Richtmyer</u>	<u>P</u>	<u>2:03.6</u>	<u>6</u>
2B	<u>Ron Dolan</u>	<u>H</u>	<u>2:00.5</u>	<u>2</u>
3A	<u>Chris Jackson</u>	<u>Y</u>	<u>2:01.8</u>	<u>4</u>
3B	<u>Heath Terlesky</u>	<u>A</u>	<u>2:11.1</u>	<u>10</u>
4A	<u>Bob Summering</u>	<u>H</u>	<u>2:07.4</u>	<u>8</u>
4B	<u>James Hamway</u>	<u>P</u>	<u>2:10.3</u>	<u>9</u>
5A	<u>Ben Solis</u>	<u>A</u>	<u>2:05.4</u>	<u>7</u>
5B	<u>Jerry Hatter</u>	<u>Y</u>	<u>2:19.6</u>	<u>13</u>
6A	<u>Brian Mungus</u>	<u>A</u>	<u>2:15.5</u>	<u>12</u>
6B	<u>John Vervolkenburg</u>	<u>P</u>	<u>2:12.6</u>	<u>11</u>
7A	<u>Alex Thompson</u>	<u>H</u>	<u>2:02.7</u>	<u>5</u>
7B	_____	_____	_____	_____
8A	_____	_____	_____	_____
8B	_____	_____	_____	_____



SHOT PUT MEN

**South Central Conference
Track & Field Championships**

MEASURE TO THE NEAREST LESSER INCH

May 21, 1997

**IN THE PRE-LIMS EACH FLIGHT TAKES
TWO THROWS IN THE FIRST ROUND AND
ONE THROW IN THE SECOND ROUND.**

**FINALS: TOP SIX ONLY FROM PRE-LIMS
(THROW IN REVERSE ORDER
OF BEST PRE-LIM THROW)**

FLIGHT #1	NAME	SCHOOL	PRE-LIMS: ALL COMPETITORS			FINALS: TOP SIX ONLY FROM PRE-LIMS (THROW IN REVERSE ORDER OF BEST PRE-LIM THROW)			PLACE
			FIRST THROW	SECOND THROW	THIRD THROW	FOURTH THROW	FIFTH THROW	SIXTH THROW	
1.	Bob Underwood ✓	YPSI	28' 1"	28' 4 1/2	32' 1 3/4				
2.	JASON GLOVER ✓	AAH	37' 1/2"	38' 5 3/4	36' 7				
3.	MATT Jones ✓	ADR	38' 1 1/4	F	F				
4.	Chris Bauer	ADR							
5.	MICHAEL Porter	AAH							
6.	MIKE Schramm	YPSI							
7.	Greg Smith								
8.									

FLIGHT #2 TOP EIGHT THROWERS

1.	Chris Bauer ✓	ADR	41' 1 1/2	40' 3 1/2	39' 4 1/2	4	F	38' 1 1/2	39' 1	4
2.	MICHAEL Porter ✓	AAH	F	F	F					
3.	MIKE Schramm ✓	ADR YPSI	36' 11 1/2	F	38' 5					
4.	TEM Grygotis ✓	AAP	37' 4 1/2	38' 2 1/4	39' 8	2	36' 10	38' 3 1/4	41' 7 1/4	3
5.	LEVAR Sommerville ✓	AAH	F	39' 1 1/2	38' 5 1/2	1	F	36' 9 3/4	39' 5 3/4	6
6.	Aaron Rubley ✓	ADR	39' 3 3/4	F	40' 1 1/2	3	38' 7	38' 6 3/4	40' 5 3/4	5
7.	Chi Tranjan GreenTravis ✓	ADR	43' 4	43' 1	43' 1 1/2	5	44' 1/2	47' 1 1/2	F	2
8.	GREG SMITH ✓	AAH	46' 1 3/4	48' 5 1/4	F	6	48' 11 1/2	F	F	1

HIGH JUMP MEN

South Central Conference
Track & Field Championships

ROTATION "5-ALIVE"

May 21, 1997

X = MISS O = MAKE - - - = PASS

HEIGHTS: (NOTE: RAISES 3"-3"-2"-2"-2"... : 1" RAISES WHEN ONLY 5 JUMPERS REMAIN)

RANK	NAME	SCHOOL	HEIGHTS										PLACE						
			5' 4"	5' 7"	5' 10"	5' 11"	6' 0"	6' 1"	6' 2"	6' 3"	6' 4"	6' 5"							
1.	SEAN BETZ	ADRIAN	X	X	X														
2.	BEN CURTIS	PIONEER	O		X	X	X								5' 4" 0	2			
3.	GRIFFIN MYERS	ADRIAN	O		X	O	X	X	X					5' 7" 1	5 th 5 th tie				
4.	VICTOR AGOSTA	PIONEER																	
5.	OMAR ANDERSON	HURON	X	X	O	O		X	X	X					5' 7" 0	6			
6.	LON GARRISON	ADRIAN	O		X	X	X								5' 4" 0	7			
7.	RYAN MUSCH	HURON	X	O	X	X	O	X	X	X					5' 7" 3	8			
8.	BLAIR YONKOSKI	PIONEER	O		X	O	X	X	X					5' 7" 1	5 th 5 th tie				
9.	FRANK OFILI	YPSI	O		O		O		-	-	X	X	X		3	3			
10.	DEREK GINYARD	HURON	O		O		X	X	X					5' 7" 0	4	4			
11.	MATT KNOX	YPSI	-	-	-	O	O		-	-	X	X	O	X	X	X		2	2
12.	LEVAR SOMMERVILLE	HURON	-	-	-	O	X	X	O	O	O	O					1	1	
13.	NO ENTRY	PIONEER																	
14.	NO ENTRY	ADRIAN																	
15.																			
16.																			

POLE VAULT

South Central Conference

Men's Track & Field Championships

May 21, 1997

ROTATION "5-ALIVE"

X = MISS O = MAKE --- = PASS

HEIGHTS: (NOTE: RAISES 6"-6"... : 4" RAISES WHEN ONLY 5 JUMPERS REMAIN)

NAME	SCHOOL	HEIGHTS										PLACE			
		8' 0"	8' 6"	9' 0"	9' 4"	9' 8"	10' 0"	10' 6"	11' 0"	11' 6"	12' 0"				
1. Ben Curtis	✓ P10	XO	XXX												
2. John Bauman	✓ ADR	O	O	XXX										8' 6"	5th
3. Chih-Ping Lin	✓ HUR	XXX													
4. Ben Marcoux	✓ HUR	X	O	XO	XO	O	XXX							9' 8"	3rd
5. Orlando Perez	✓ ADR	O	XO	O	XXO	XXX								9' 4"	4th
6. Bob Simmering	✓ HUR	---	XO	O	O	O	XXX							9' 8"	2nd
7. Brock Lahart	✓ ADR	---	---	XXX											
8. Mark Juska	✓ HUR	---	---	---	O	O	O	XXX	XXX	(10' 0")					1st
9. Ben Gurica	✓ ADR	---	---	---	---	---	---	XXX							
10. — NO ENTRY	P10														
11. — NO ENTRY	P10														
12. — NO ENTRY	P10														
13.															
14.															
15.															
16.															

Handwritten signature

BOYS / GIRLS

LANE	SCHOOL / ATHLETES	TIME	PLACE
1	<u>Huron</u> 1) <u>Dolen, Ron</u> 2) <u>Kard, Spencer</u> 3) <u>Thompson, Alex</u> 4) <u>Anderson, Geoff</u>	<u>8'15.51</u>	<u>1</u>
2	<u>Pioneer</u> 1) <u>Pione Acosta, Victor</u> 2) <u>Harway, James</u> 3) <u>Thumess, Mike</u> 4) <u>Richtmire, Eric</u>	<u>8'23.56</u>	<u>2</u>
3	<u>Adrian</u> 1) <u>Solis, Ben</u> 2) <u>Kanf, Dan</u> 3) <u>Terlesky, Heath</u> 4) <u>Mingus, Brian</u>	<u>8'41.56</u>	<u>3</u>
4	<u>Lipsilanti</u> 1) <u>Hatter, Jerry</u> 2) <u>Warner, Mark</u> 3) <u>Guiney, Brenton</u> 4) <u>Koedel, Steve</u>	<u>8'25.28</u>	<u>4</u>
5	1) _____ 2) _____ 3) _____ 4) _____	_____	_____
6	1) _____ 2) _____ 3) _____ 4) _____	_____	_____
7	1) _____ 2) _____ 3) _____ 4) _____	_____	_____
8	1) _____ 2) _____ 3) _____ 4) _____	_____	_____

South Central Conference
Men's Track & Field Championships
May 21, 1967


OFFICIAL

EVENT	School	FIRST PLACE Name	Time Dist/Min	School	SECOND PLACE Name	Time Dist/Min	School	THIRD PLACE Name	Time Dist/Min	School	FOURTH PLACE Name	Time Dist/Min	School	FIFTH PLACE Name	Time Dist/Min
DISCUS	H	Greg Smith	41'4"	A	C. Greer-Travis	34'2"	P	Tim Grygotis	131'7"	H	Jon Wenk	123'1"	A	Matt Jones	116'0"
SHOT PUT	H	Greg Smith	48'11 1/2"	A	C. Greer-Travis	47 1/2"	P	Tim Grygotis	41'7 3/4"	A	Chris Bauer	41'1/2"	A	Aaron Rubley	40'5 3/4"
LONG JUMP	H	Donau Somerville	20'2"	P	Justin Martin	20'0"	A	Cory Betz	19'11 1/4"	P	Blair Yonkoski	19'3 1/4"	A	Tory Clark	19'3"
HIGH JUMP	H	Levar Somerville	6'1"	Y	Matt Knox	6'0"	Y	Frank Ofili	5'10"	H	Derek Ginyard	5'7"	P	Griffith Myers, Blair Yonkoski	5'7"
POLE VAULT	H	Mark Juska	10'0"	H	Bob Simmering	9'8"	H	Ben Marcoux	9'8"	A	Orlando Perez	9'4"	A	John Bauman	8'6"
3200 m RELAY		Huron	8:15 51		Pioneer	8:23 56		Adrian	8:41 56						
110 m HIGH HURDLES	P	Blair Yonkoski	14.9	P	David Kryscynski	15.1	H	Thabiti Williamson	15.6	Y	Matt Knox	16.0	A	Ryan Sieler	16.1
100 m DASH	Y	Steve Reed	11.3	Y	Phil Kennedy	11.5	Y	Perris Goines	11.5	H	Omar Anderson	11.6	A	Sam Skeels	11.9
800 m RELAY		Adrian	1:32 .9		Huron	1:34 .2		Ypsilanti	1:34 .2						
1600 m RUN	P	Mike Humes	4:29 .6	A	Tory Clark	4:30 .4	H	Rob Park	4:30 .8	A	Paul Niedzwiecki	4:31 .2	H	Spencer Rand	4:31 .2
400 m RELAY		Huron	45.7		Ypsilanti	45.8		Pioneer	45.8						
400 m DASH	A	Gary Lowe	50.2	H	Mario Harrison	52.1	P	Justin Martin	53.0	P	Chris Yee	53.4	A	Brandon Roberts	53.1
300 m DA HURDLES	P	David Kryscynski	40.0	Y	Grant Griffith	40.0	P	Blair Yonkoski	40.2	H	Jeong-Sup Hyun	41.0	A	Ryan Sieler	41.1
800 MILE	P	Victor Acosta	1:59 .4	H	Geoff Ron Dole Anderson	2:00 .5	H	Geoff Anderson	2:01 .2	Y	Chris Jackson	2:01 .8	H	Alex Thompson	2:02 .7
200 m DASH	A	Gary Lowe	23.0	H	Mario Harrison	23. 6	P	Chad Thomas	23.7	A	Ben Gurica	23.9	Y	Larry Smith	24.1
3200 m RUN	P	Mike Humes	9:43 .3	A	Paul Niedzwiecki	9:44 .0	H	Daphir Gill	9:56 .3	P	Andrew Armstrong	9:57 .3	H	Spencer Rand	9:58 .1
1600 m		Adrian	3:26 .7		Huron	3:27		Ypsilanti	3:31						

EVENT 1600 RELAY

BOYS / GIRLS

LANE	SCHOOL / ATHLETES	TIME	PLACE
1	<u>Adrian</u>	<u>3:26.7</u>	<u>1</u>
	1) <u>Gorm Skeels</u>		
	2) <u>Brandon Roberts</u>		
	3) <u>Tony Clark & M. Husband</u>		
	4) <u>Gary Fowc</u>		
2	<u>Ypsilanti</u>	<u>3:31.3</u> 3:32.0	<u>3</u>
	1) <u>Grant Bruffitt</u>		
	2) <u>Gordon Simon</u>		
	3) <u>Lionel Bryant</u>		
	4) <u>Matt K Hoy</u>		
3	<u>Pioneer</u>	<u>3:27.1</u> 3:34.3	1/8
	1) <u>Justin Martin</u>		
	2) <u>Chad Thomas</u>		
	3) <u>David Kuznetski</u>		
	4) <u>Victor Wooda</u>		
4	<u>Huron</u>	<u>3:31.3</u>	<u>2</u>
	1) <u>Huron Ron Dolan</u>		
	2) <u>Maria Harrison</u>		
	3) <u>George Kyun</u>		
	4) <u>Boff. Anderson</u>		
5	_____	_____	_____
	1) _____		
	2) _____		
	3) _____		
	4) _____		
6	_____	_____	_____
	1) _____		
	2) _____		
	3) _____		
	4) _____		
7	_____	_____	_____
	1) _____		
	2) _____		
	3) _____		
	4) _____		
8	_____	_____	_____
	1) _____		
	2) _____		
	3) _____		
	4) _____		



**South Central Conference
Men's Track & Field Championships
May 21, 1997**

EVENT	ADRIAN		ANN ARBOR HURON		ANN ARBOR PIONEER		YPSILANTI	
DISCUS	7-5-3-2-1 6	6	7-5-3-2-1 9	9	7-5-3-2-1 3	3	7-5-3-2-1 0	0
SHOT PUT	7-5-3-2-1 8	14	7-5-3-2-1 7	16	7-5-3-2-1 3	6	7-5-3-2-1 0	0
LONG JUMP	7-5-3-2-1 4	18	7-5-3-2-1 7	23	7-5-3-2-1 8	14	7-5-3-2-1 0	0
HIGH JUMP	7-5-3-2-1 9	27	7-5-3-2-1 0	23	7-5-3-2-1 0.5	14 1/2	7-5-3-2-1 0.5	1/2
POLE VAULT	7-5-3-2-1 3	30	7-5-3-2-1 15	38	7-5-3-2-1 0	14 1/2	7-5-3-2-1 0	1/2
3200 m RELAY	7-5-3 3	33	7-5-3 7	45	7-5-3 5	19 1/2	7-5-3 0	1/2
110 m HIGH HURDLES	7-5-3-2-1 45	38	7-5-3-2-1 2	47	7-5-3-2-1 10	29 1/2	7-5-3-2-1 1	1 1/2
100 m DASH	7-5-3-2-1 1	39	7-5-3-2-1 2	49	7-5-3-2-1 0	29 1/2	7-5-3-2-1 15	16 1/2
800 m RELAY	7-5-3 7	46	7-5-3 5	54	7-5-3 0	29 1/2	7-5-3 3	19 1/2
1600 m RUN	7-5-3-2-1 7	53	7-5-3-2-1 4	58	7-5-3-2-1 7	36 1/2	7-5-3-2-1 0	19 1/2
400 m RELAY	7-5-3 0	53	7-5-3 7	65	7-5-3 3	39 1/2	7-5-3 5	24 1/2
400 m DASH	7-5-3-2-1 8	61	7-5-3-2-1 5	70	7-5-3-2-1 5	44 1/2	7-5-3-2-1 0	24 1/2
300 m IM HURDLES	7-5-3-2-1 1	62	7-5-3-2-1 2	72	7-5-3-2-1 10	54 1/2	7-5-3-2-1 5	29 1/2
800 RUN m	7-5-3-2-1 0	62	7-5-3-2-1 9	81	7-5-3-2-1 7	61 1/2	7-5-3-2-1 2	31 1/2
200 m DASH	7-5-3-2-1 9	71	7-5-3-2-1 5	86	7-5-3-2-1 3	64 1/2	7-5-3-2-1 1	32 1/2
3200 m RUN	7-5-3-2-1 5	76	7-5-3-2-1 4	90	7-5-3-2-1 9	73 1/2	7-5-3-2-1 0	32 1/2
1600 m RELAY	7-5-3 7	83	7-5-3 5	95	7-5-3 0	73 1/2	7-5-3 3	35 1/2

TEAM TOTAL _____
PLACE _____


EVENT 200 dash
BOYS / GIRLS

HEAT 1

LANE	ATHLETE	SCHOOL	TIME	PLACE
1	<u>Gary Jow</u>	<u>A</u>	<u>1</u>	<u>0:23.0</u>
2	<u>Ben Curica</u>	<u>A</u>	<u>4</u>	<u>0:23.9</u>
3	<u>??</u>			<u>0:25.3</u>
4	<u>Marid Harrison</u>	<u>H</u>	<u>2</u>	<u>0:23.6</u>
5	<u>Jerry Smith</u>	<u>Y</u>	<u>5</u>	<u>0:24.5</u>
6	<u>Chad Thomas</u>	<u>P</u>	<u>3</u>	<u>0:23.7</u>
7	<u>Chris Yee</u>	<u>P</u>	<u>7</u>	<u>0:24.7</u>
8	<u>Leban Sumnerville</u>	<u>H</u>	<u>6</u>	<u>0:24.5</u>

HEAT 2


1				
2				
3				
4				
5				
6				
7				
8				



Finals

EVENT 110 H. Hurdles

BOYS / GIRLS



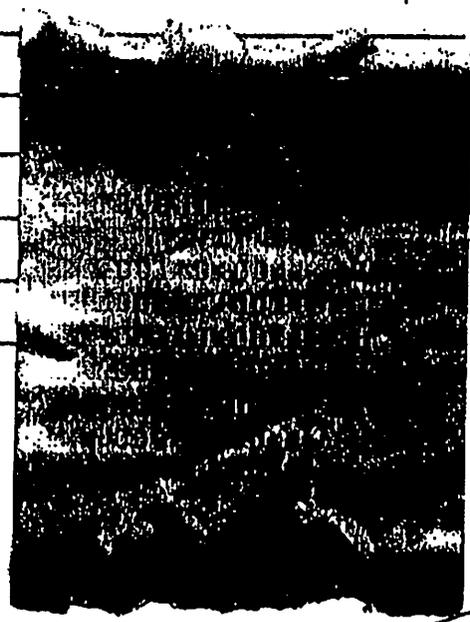
HEAT 1

2 DA
1
3

LANE	ATHLETE	SCHOOL	TIME	PLACE
1	Adrian Husband	A	16.0 16.0	2
2	Blair Von Kowsky	P	14.9	1
3	DAVID KRYSZYSKI	P	15.1	3
4	Thebeti Williamson	H	15.6	4
5	Pahok Johnston	H	16.5	7
6	Matt Knox	U	16.0	5
7	Qasim Basir ^{DA}	H		8
8	Ryan Sieler	A	16.1	6

HEAT 2

1				
2				
3				
4				
5				
6				
7				
8				



TA BEET!

DISCUS MEN

South Central Conference
Track & Field Championships

MEASURE TO THE NEAREST LESSER INCH

May 21, 1997

IN THE PRE-LIMS EACH FLIGHT TAKES
TWO THROWS IN THE FIRST ROUND AND
ONE THROW IN THE SECOND ROUND.

FINALS: TOP SIX ONLY FROM PRE-LIMS
(THROW IN REVERSE ORDER
OF BEST PRE-LIM THROW)

PRE-LIMS: ALL COMPETITORS
FIRST SECOND THIRD
THROW THROW THROW

FOURTH FIFTH SIXTH
THROW THROW THROW PLACE

FLIGHT #1	NAME	SCHOOL	FIRST THROW	SECOND THROW	THIRD THROW	FOURTH THROW	FIFTH THROW	SIXTH THROW	PLACE
1.	NO ENTRY	YPSI							
2.	NO ENTRY	AAP							
3.	NO ENTRY	AAP							
4.	NO ENTRY	AAP							
✓ 5. ?	Korte, Steve	YPSI	Foul	89ft 4in	86ft 9in				
✓ 6.	UNDERWOOD, BOB	YPSI	55ft 8in	81ft 4in	Foul				
✓ 7.	Schramm, Mike	YPSI	97ft 11in	Foul	Foul				
2* ✓ 8.	JONES, MATT	5 AD	111ft 2in	116ft 0in	114ft 4in	2 115ft 5in	107ft 6in	114ft 2in	5 TH

FLIGHT #2 TOP EIGHT THROWERS

✓ 1.	WELCH, TONY	AD	105ft 0in	111ft 9in	104ft 8in				
✓ 2.	MANGANDOS, ALONTO	AAH	Foul	104ft 1in	Foul				
1* ✓ 3.	MAERTENS, MIKE	AD	105ft 3in	104ft 6in	112ft 3in	1 95ft 3in	109ft 8in	105ft 2in	10 TH
✓ 4.	GLOVER, JASON	AAH	114ft 1in	Foul	105ft 2in				
5* ✓ 5.	GREER-TRAVIS, CHITRAWN	AD	Foul	134ft 2in	Foul	5 Foul	115ft 1in	113ft 4in	3 RD
3* ✓ 6.	WENK, JON	AAH	Foul	116ft 2in	112ft 2in	3 123ft 6in	122ft 0in	Foul	4 TH
4* ✓ 7.	GRYGOTIS, TIM	AAP	127ft 11in	Foul	123ft 8in	4 Foul	131ft 7in	130ft 10in	3 RD
6* ✓ 8.	SMITH, GREG	AAH	129ft 0in	129ft 2in	144ft 4in	20 131ft 1in	132ft 4in	137ft 4in	1 ST

Final

EVENT 100 dash


BOYS GIRLS

HEAT 1

LANE	ATHLETE	SCHOOL	TIME	PLACE
1	Jameson Reece	A		7
2	Phil Kennedy	U	11.5	2
3	Perris Springs	U	11.5	3
4	Steve Reed	U	11.3	1
5	Omar Anderson	H	11.6	4
6	Sam Skeels	A	11.9	5
7	Ben Gurica	A		6
8				

HEAT 2

1				
2				
3				
4				
5				
6				
7				
8				



EVENT 800 RELAY

BOYS / GIRLS

LANE

SCHOOL / ATHLETES

134.2

TIME

PLACE

1

Ypsi

~~134.18~~

(3)

- 1) Gordon Simon
- 2) Grant Griffith
- 3) Steve Reed
- 4) Larry Smith

2

Huron

134.2

~~134.18~~

(2)

- 1) Paul Hubbard
- 2) Mardo Harrison
- 3) Chong Hyma
- 4) Nick Verska

3

Pioneer

139.6

~~139.58~~

~~(4)~~

- 1) Ron Ampey
- 2) Chad Thomas
- 3) David Kauschski
- 4) Justin Haxler

4

Adrian

132.9

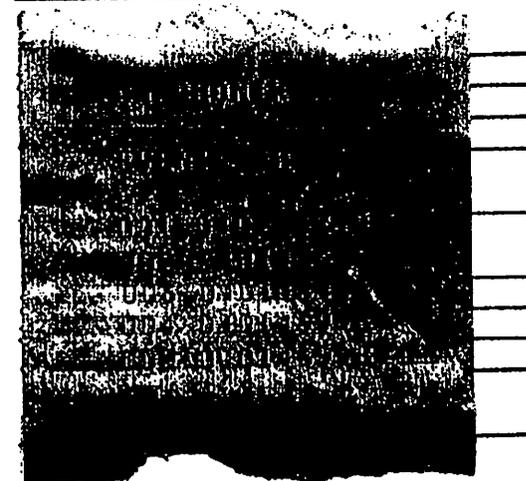
(1)

- 1) C. Betz
- 2) B. Roberts
- 3) G. Steels
- 4) G. Lowe

5

- 1) _____
- 2) _____
- 3) _____
- 4) _____

6



7

8

- 1) _____
- 2) _____
- 3) _____
- 4) _____

EVENT 1600

BOYS GIRLS

LANE	ATHLETE	SCHOOL	TIME	PLACE
1A	Tory Clark	A	4:30.4	2
1B	Mike Humes	P		
2A	Spencer Rand	H	4:31.2	5
2B	Paul Niedzwiecki	A	4:31.2	2
3A	Rob Park	H	4:30.8	3
3B	Chris Jackson	V	4:41.6	6
4A	Andrew Armstrong	P	4:44.0	7
4B	Caroanog Johnson	P	4:47.7	8
5A	Nate Teevilliger	H	4:57.1	9
5B	Steve Koete	U		12
6A	Mike Humes	P	4:29.6	1
6B	Mark Warner	U		14
7A	Quenton Quiney	U		13
7B	Ryan de Jongh	H		10
8A	Kevin Tradvine	A		16
8B	Jim Clauda	A		15

BOYS / GIRLS

LANE	SCHOOL / ATHLETES	TIME	PLACE
1	<u>Adrian</u>	_____	<u>4</u>
	1) <u>C. Bantz</u>		
	2) <u>B. Gurida</u>		
	3) <u>C. Ries</u>	<u>45.8</u>	
	4) <u>B. Steels</u>		
2	<u>Pioneer</u>	<u>45.85</u>	<u>3</u>
	1) <u>Ron Ampey</u>		
	2) <u>Chad Thomas</u>	<u>45.8</u>	
	3) <u>Louis Goodlow</u>		
	4) <u>Jeff Gross</u>		
3	<u>Upsilon</u>	<u>45.8</u>	<u>2</u>
	1) <u>Phil Kennedy</u>		
	2) <u>Steve Reed</u>		
	3) <u>Larry Smith</u>	<u>45.7</u>	
	4) <u>Garold Ward</u>		
4	<u>Huron</u>	<u>45.72</u>	<u>1</u>
	1) <u>Omar Anderson</u>		
	2) <u>Paul Hubbard</u>		
	3) <u>George Hyman</u>		
	4) <u>Wabiti Williamson</u>		
5	_____	_____	_____
	1) _____		
	2) _____		
	3) _____		
	4) _____		
6	_____	_____	_____
	1) _____		
	2) _____		
	3) _____		
	4) _____		




EVENT 300 Hurdles
 BOYS / GIRLS

HEAT 1

LANE	ATHLETE	SCHOOL	TIME	PLACE
1	<u>Paul Hubbard</u>	<u>H</u>	<u>1</u>	<u>42.3</u>
2	<u>Jamerson Reis</u>	<u>A</u>	<u>2</u>	<u>42.5</u>
3	<u>Josh Hooberman</u>	<u>P</u>	<u>3</u>	<u>43.7</u>
4	<u>Don Rusty Drill</u>	<u>A</u>	<u>4</u>	<u>46.3</u>
5				
6				
7				
8				

HEAT 2

1	<u>Blair Yonkopski</u>	<u>P</u>	<u>3</u>	<u>40.2</u>
2	<u>Mike Husband</u>	<u>A</u>	<u>6</u>	<u>41.7</u>
3	<u>Jeong Hyun</u>	<u>H</u>	<u>4</u>	<u>41.0</u>
4	<u>David Kruczynski</u>	<u>P</u>	<u>1</u>	<u>40.0</u>
5	<u>Ryan Sieler</u>	<u>A</u>	<u>5</u>	<u>41.1</u>
6	<u>Grant Griffith</u>	<u>X</u>	<u>2</u>	<u>40.0</u>
7	<u>Jail Przygoski</u>	<u>H</u>	<u>8</u>	<u>?</u>
8	<u>Pat Johnson</u>	<u>H</u>	<u>7</u>	<u>42.7</u>



LONG JUMP MEN

South Central Conference
Track & Field Championships

MEASURE TO THE NEAREST LESSER 1/4 INCH

May 21, 1997

PRE-LIMS: ALL COMPETITORS
(OPEN ORDER 45 MINUTES)

FINALS: TOP SIX FROM PRE-LIMS ONLY
(OPEN ORDER 30 MINUTES)

NAME	SCHOOL	FIRST JUMP	SECOND JUMP	THIRD JUMP	FOURTH JUMP	FIFTH JUMP	SIXTH JUMP	PLACE
1. KEVIN CHATMAN	Y	15'7 ³ / ₄ "	14'11 ¹ / ₂ "	15'4 ¹ / ₄ "				
2. DAN WILCOT	A	15'4"	15'6 ³ / ₄ "	15'4"				
3. PAUL HUBBARD	H							
4. JERRY HATTER	Y	15'10"	16'8 ¹ / ₂ "	17'3 ³ / ₄ "				
5. KOBINA GYAN	P	17'3 ³ / ₄ "	17'11 ¹ / ₂ "	16'9 ³ / ₄ "				
6. THABITI WILLIAMSON	H	17'8"						
7. LOVIS GOODLOW	P	17'2 ¹ / ₄ "	16'11 ³ / ₄ "	18'10 ¹ / ₂ "				
8. BLAIR YONKOSKI	P	17'7"	18'3 ¹ / ₂ "	19'3 ¹ / ₄ "	X PASS	PASS	PASS	(4)
9. TORY CLARK	A	19'3"		18'9 ¹ / ₂ "	X 18'9"		18'5 ¹ / ₂ "	(5)
10. JUSTIN MARTIN	P	17'10 ³ / ₄ "	19'2 ³ / ₄ "	18'4 ¹ / ₄ "	X 18'7 ¹ / ₄ "	18'8 ¹ / ₄ "	20'0"	(2)
11. WILLIE NESSON	A			18'4 ¹ / ₂ "				
12. DARRISH GOINES	Y	17'5 ¹ / ₂ "	19'1 ¹ / ₄ "	18'3 ¹ / ₄ "	X 18'9 ¹ / ₄ "	18'10 ¹ / ₄ "	19'1"	(6)
13. OMAIR ANDERSON	H	18'2 ¹ / ₂ "	17'1 ¹ / ₄ "	18'2"				
14. CORY BETZ	A	18'8 ¹ / ₂ "	18'8 ¹ / ₂ "	19'8 ¹ / ₄ "	X 18'11 ¹ / ₂ "	19'4"	19'11 ¹ / ₄ "	(3)
15. LEVAR SOMMERVILLE	H		20'2"	19'10 ³ / ₄ "	X 19'11 ¹ / ₂ "			(1)
16.								

19'2¹/₂"

EVENT 400
 BOYS GIRLS

HEAT 1

LANE	ATHLETE	SCHOOL	TIME	PLACE
1	Estevan Garza	A	54.2	(3)
2	Chris Lee	P (4)	53.4	(1)
3	Jason Bowman	U	56.2	(5)
4	Ken Johnson	U	56.7	(6)
5	Chris Kennedy	PJ	59.3	(7)
6	Michael Harrison	H	56.0	(4)
7	KAVIS Pietila	P	59.6	(8)
8	Gordon Simon	V	54.0	(2)

HEAT 2

1	Nick Verska	H		
2	Gary Lowe	A (1)	50.2	(1)
3	Justin Martin	P (3)	53.0	(3)
4	Mario Harrison	H (2)	52.1	(2)
5	Lionel Bryant	U	54.2	(5)
6	Brandon Roberts	JA (5)	53.6	(4)
7	Steve Simkiss	H	54.3	(6)
8	Griffen Myers	A	54.4	(7)

